

2011 annual report

risk and insurance management society, inc.

table of contents

- 2 Letter from Leadership
- **3** RIMS Board of Directors
- 4 About RIMS
- 5 Vision, Mission & Goals
- 5 Marketing & Branding
- 6 Membership
- 7 Awards & Honors
- **9** Professional Development
- **10** Government Affairs
- 11 RIMS 2011 Annual Conference & Exhibition: Advantage RIMS
- **12** Technology
- **13** Publications
- 14 Strategic and Enterprise Risk
- **15** Treasurer's Report
- 16 Financials

letter from RIMS leadership

In recent years, emerging risks have significantly impacted how our members do their jobs and the tools they need to do them well. As their roles change, so must RIMS.

Between the record number of natural disasters, rampant social unrest and a volatile economy, 2011 was a challenging year. It has become cliché to say that the world has gotten smaller, but never before has the interconnectedness of risk and the challenges of managing uncertainty been so evident.

Leading up to 2011, RIMS took into account a great deal of market research, as well as feedback from our thriving membership with regard to the services that they find valuable, as well as those services they'd like to see in the future.

This year, we unveiled new messaging that redefines not what we do or how we do it, but rather, *why* we serve as we do. Our new mission statement:

"To advance risk management for your organization's success"

This mission speaks to how we will align ourselves moving forward. It will influence all aspects of how RIMS leads the profession and inspires its membership. It will guide everything from the publications we offer, to the sessions we secure for our annual conferences, webinars and workshops, to the topics our leadership chooses to speak on as they visit risk professionals around the world.

In concert with our efforts to enhance our offerings for our members, this year RIMS held its first-ever ERM Conference in San Diego; strongly supporting the Society's vision to be "the global leader in all aspects of risk management." The Society also proudly announced the formation of RISK PAC, RIMS political action committee that now amplifies our Society's voice on policy matters relevant to the risk management discipline and insurance.

Today, risk professionals are working in every department and at every level of their organizations impacting corporate decision-making about risk and opportunity. RIMS expects this influence to grow exponentially and we stand ready to guide our members through these new and exciting times in risk management.



Deborah M. Luthi, ARM 2012 RIMS President

Bach of Chi



Mary Roth, ARM RIMS Executive Director

Many Roth

RIMS 2011 board of directors



Secretary Carolyn M. Snow, CPCU

Director, Insurance Risk Management

Humana Inc.

President Scott B. Clark, AAI

Risk and Benefits Officer

School Board of Miami-Dade County, Florida

Vice President Deborah M. Luthi, ARM

Enterprise Risk Manager

San Francisco Public Utilities Commission

Treasurer John R. Phelps, ARM, CPCU, CBCP

Director of Business Risk Solutions





Janet E. Barnes, ARM Risk Manager and Security Administrator Snohomish County PUD



Robert Cartwright Jr., CRM Loss Prevention Manager Bridgestone Retail

Operations, LLC



Terry Fleming

Ex-Officio

Director, Division of Risk

Management

Montgomery County,

Maryland



Kim Hunton, RF, MPA, FCIP Corporate Risk Manager City of Ottawa



Daniel H. Kugler, ARM, CEBS, CPCU, AIC, ACI Assistant Treasurer, Corporate Risk Management



William J. Montanez, ARM Director, Risk Management Ace Hardware Corporation



Julie C. Pemberton, ARM Director, Enterprise Risk and Insurance Management Coinstar



Michael D. Phillipus, ARM
Director, Insurance and Risk Management
ATP Oil & Gas
Corporation

Snap-on Incorporated



Jr., RF, ALCM, ARM, CPCU Corporate Risk Manager Ensign-Bickford Industries, Inc.

Richard J. Roberts,



Frederick J. Savage, FCII, ARM Director, Risk Management (San Ramon) Chevron Corporation



Nowell Seaman, CIP, CRM Manager, Risk Management and Insurance Services University of Saskatchewan



Lori Seidenberg, RF, ARM Senior Vice President, Enterprise Risk Management Centerline Capital Group

about RIMS



As the preeminent organization dedicated to advancing the practice of risk management, RIMS is a global not-for-profit organization representing more than 3,500 industrial, service, nonprofit, charitable and government entities throughout the world. Founded in 1950, RIMS is dedicated to advancing risk management for organizational success, bringing networking, professional development and education opportunities to its membership of approximately 10,000 risk professionals who operate in more than 120 countries.

RIMS 2011 Standing Committees & Councils:

Audit

Conference Programming

ERM

Exhibits Advisory

External Affairs

Finance

International

Member & Chapter Services

Nominating

Professional Development Advisory Council (PDAC)

Publications Council

Quality Advisory Council (QAC)

RIMS Canada Council

Strategic Risk Management Development Council (SRMDC)

Standards and Practices

Student Advisory Council (SAC)

Student Involvement



Conference Programming Committee



Member & Chapter Services Committee

vision, mission and goals

Vision

RIMS will be the global leader in all aspects of risk management.

Mission

To advance risk management for your organization's success.

Goals

To increase the size and scope of the Society's membership base of risk practitioners.

To strengthen the Society's chapter structure.

To develop and deliver risk management thought leadership, tools and resources.

To increase the Society's influence, advocacy and global profile.

To maintain an engaged staff and volunteer leadership, and progressive technologies and operations.

In 2011, RIMS unveiled a new appearance that highlights its commitment to an all-encompassing approach to risk. The new logo and tagline emphasizes the organization's growth strategy and reflects RIMS aim to capture the evolving nature of risk management. RIMS focus includes strategic and enterprise risk management and, following that emphasis, the new branding speaks to strategy and integration.



RIMS new logo incorporates three stripes that represent its key areas of service to its members: resources, networking and

education. More conceptually, the stripes also represent upward movement, symbolic of growth and action. They join together as they grow, demonstrating the integration of risk management within an enterprise and the effectiveness of collaboration.

RIMS commitment to being the preeminent professional asset for anyone with risk management responsibilities within an enterprise is the driver behind its new tagline, "the risk management society." RIMS aims to provide the tools, resources, thought leadership and advocacy needed by professionals in today's business climate, and its re-brand strategy reflects that end.

membership



2011 was a challenging year for many professional associations but RIMS' membership numbers indicate that good times are on the horizon.

While RIMS experienced a slight loss in its core membership, encouraging numbers included a 3% increase in the average number of Deputy (risk practitioner) members per Corporate member. Also, RIMS saw a 41.4% drop in the affiliate membership category – a category offered to members who have lost their jobs – highlighting the reemergence of the job market.

This year, student membership increased from 588 to 665 (+13.1%) due to increased recruiting and more effective liaison activities by our chapters and with Gamma Iota Sigma, the student fraternity for risk management and insurance. Twenty-five chapters (31%) showed positive student member growth during the year. Those student members are an important aspect to RIMS' long-term sustainability as they are the Deputy and Associate members of the future.

- RIMS staff provided onsite strategic planning facilitation to five chapters, one Chapter Officers Forum, and one Building a Stronger Chapter workshop;
- New Chapter logos were developed and distributed for all 80 RIMS Chapters to align with the new RIMS logo;
- The 2011 RIMS Benchmark Survey was distributed to more than 2,600 individuals;
- The RIMS Buyers Guide expanded its product and service provider listings by 10.5%;
- RIMS joined forces with Boxwood Technologies to provide an enhanced and more user-friendly job bank, expanding our postings to 447 open positions during 2011, an increase of 23% over the previous year;
- The Member and Chapters Services Committee developed and published an entirely new edition of *Certificates of Insurance*, which, in addition to the PDF version, is available in e-book formats from amazon.com and bn.com a first for a RIMS publication.
- Members of the RIMS LinkedIn social networking group jumped by 150% during 2011.

awards & honors

RIMS honors the commitment of its chapters and the risk profession's trailblazers at its Annual Conference & Exhibition. Below are the professionals and RIMS chapters that were recognized for their extraordinary contributions to the Society and risk management.




Harry and Dorothy Goodell Award

Glen Frederick

Director, Risk Management Client Services

Government of British Columbia

RIMS most prestigious honor, the Harry and Dorothy Goodell Award, pays tribute to an individual who has furthered the goals of the Society and the risk management discipline through outstanding service and achievement. The award is named in honor of RIMS' first president, Harry Goodell.



Donald M. Stuart Award

Glen Frederick

Director, Risk Management Client Services

Government of British Columbia

Created by RIMS Ontario Chapter in 1979, the award is granted annually to a Canadian risk professional to recognize outstanding contributions to the industry. The award is RIMS' highest honor for risk management in Canada.



Scott Clark , Janice McGraw

Ron Judd Heart of RIMS Award

Janice McGraw

Associate Director, Risk Management & Insurance

McGill University

Presented to a RIMS member for outstanding performance in furthering risk management at the chapter level, the award recognizes the legacy of Ron Judd, who served as RIMS Executive Director for 22 years.



Richard J. Roberts, Dylan Lauzon

Cristy Award

Dylan Lauzon

Sr. Enterprise Risk Analyst

Big 5 Corporation

Presented to the risk professional who earns the highest cumulative average on the three exams leading to the Associate of Risk Management (ARM) designation.



Wayne Salen, John Phelps

Richard W. Bland Memorial Award

Wayne Salen

Director, Risk Management

Labor Finders International, Inc.

Created by RIMS Kansas City Chapter in 1974 and recognizes outstanding performance by a deputy member who has impacted the risk management industry in the area of legislation or regulation.



Janet Barnes, Steve Willis

Arthur Quern Quality Award

Steve Willis

Head of Insurance

International Power GDF SUEZ

Established in 1998, the award recognizes significant contributions within the field of risk management that raise the quality of products, processes, programs, systems and services. The Award acknowledges current activities and programs that demonstrate sustainable and measurable results through a quality improvement process.

awards & honors

Risk Management Hall of Fame 2011 Inductees

- Douglas Barlow
- Donald Barrett
- Eldrich A. Carr, Jr.
- Cheri J. Hawkins
- John Pinner

Co-founded by RIMS and Chartis, the Risk Management Hall of Fame has been established to maintain the history and tradition of the field of risk management, and serves as a means to recognize and honor those professionals who have made significant contributions to advancing the discipline.



RIMS Chapter Awards Program

The Chapter Awards Program (CAP) includes three awards: Chapter Achievement Awards, Chapter Excellence Awards and Membership Growth Awards. This program acknowledges the work and dedication of RIMS Chapters by recognizing chapters not only for overall excellence, but also for outstanding achievement in a particular category. These awards, recognizing achievement during 2010, were bestowed in 2011.

Chapter Excellence

RIMS Rocky Mountain Chapter

Highlights overall chapter achievement in the areas of Advancing the Risk Management profession, Outstanding Chapter programming and Outstanding Member Services.

Chapter Achievement

Chesapeake Chapter (Chapter Meetings) Golden Gate Chapter (Chapter Planning) Greater Kansas City Chapter (Special Chapter Events) Houston Chapter (Newsletters) New Jersey Chapter (Chapter Meetings) Northeast Ohio Chapter (Chapter Meetings) Ontario Chapter (Social Events) Oregon Chapter (Regional Conference)

Membership Growth Award

Awarded to chapters that achieve a membership growth rate of 6% or higher. Chapters with 6-8.9% growth are awarded the Membership Star Award and Chapters with 9% or higher growth are awarded the membership SuperStar Award.

Membership Superstar Award

British Columbia Chapter Carolinas Chapter Connecticut Valley Chapter Cumberland Chapter Delaware Valley Chapter Eastern Oklahoma Chapter Maritime Chapter Massachusetts Chapter Memphis Chapter

Membership Star Award Arizona Central Chapter Atlanta Chapter Canadian Capital Chapter Central Florida Chapter Detroit Chapter Greater Quad Cities Chapter Minnesota Chapter Oregon Chapter Quebec Chapter Mexico Chapter Mid-Illinois Chapter New York Chapter Northeast Florida Chapter Northern Alberta Chapter Orange County Chapter

Ozarks Area Chapter Piedmont Chapter Southern Alberta Chapter

Southwest Florida Chapter

Utah Chapter

Western Michigan Chapter

2010 Student Membership Growth Award

The RIMS Carolinas Chapter increased their student membership by the highest percentage from 2009 to 2010.

professional development

In 2011, RIMS professional development offerings expanded to provide members with flexibility and the best in industry insight. The Society developed two new RIMS Fellow workshops, *Mergers and Acquisitions and Risk Management* and *Cyber Risk: Privacy and Data Security Risk Management*, which were both well received.

In addition, RIMS launched the new two and a half day workshop *Accelerating Enterprise Risk Management Theory into Practice* which replaced the earlier Enterprise Risk Management workshop.

In the virtual world, RIMS conducted 10 webinars, covering topics ranging from multinational insurance programs to strategic risk management. CourseCasts – 90-minute online courses – covered a four part series of *Casualty Claims Handling Techniques*. We also introduced a new online course, *Cyber Risk and Data Security: What Risk Managers Need to Know*.

In 2011, the Society offered 54 workshops, with more than 465 risk practitioners in attendance. RIMS also conducted four in-company training programs for clients in the U.S. and Canada. Additionally, the RIMS Fellow® designation grew to 242 RF candidates and RF holders.



government affairs



In 2011, RIMS created a political action committee, RISK PAC, in order to enhance its public affairs effort in Washington, D.C. During RISK PAC's first year, RIMS Government Affairs Director Kathy Doddridge oversaw the Federal Election Committee's (FEC) approval of RISK PAC, adoption of the PAC's charter and by-laws, selection of a Trustee Committee, publication of ads/articles in *Risk Management* magazine, quarterly newsletters, recognition in trade press and implementation of a new website with credit/debit card contribution capability from eligible members/staff. In 2011, the PAC raised over \$12,000 and the Trustee Committee approved contributions to two candidates for U.S. Congress.

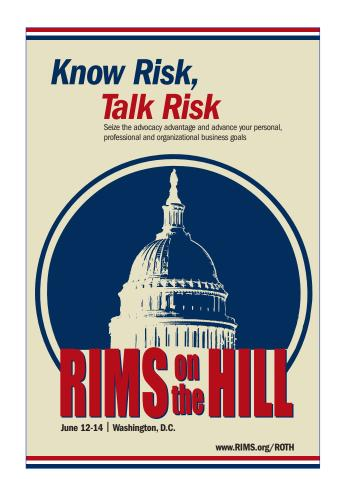
The 13th Annual RIMS on the Hill engaged 50 attendees in a legislation conference with over 75 meetings in congressional offices. Congressmen Ed Royce (R-CA) and Peter Welch (D-VT) spoke to the membership during this legislative event.

The federal legislative front was punctuated by the House Financial Services Committee reporting legislation to reauthorize and reform the National Flood Insurance Program (NFIP), legislation that is supported by RIMS. In mid-summer, the House of Representatives passed the legislation with an overwhelming bipartisan majority. Later that year, the Senate Banking Committee unanimously reported the bill and its action is now pending on the Senate floor.

At the federal regulatory level, RIMS Government Affairs – with the input of RIMS External Affairs Committee – submitted a comment letter to the U.S. Treasury Department on its recommendations for modernizing the regulation of insurance.

On the regional level, RIMS maintained its focus on state legislative matters by bringing state RIMS on the Hill events to California, Florida, Michigan, and Texas. In New York, RIMS continued to work very closely with New York State Senator Jeffrey Klein on legislation that would create the Office of Risk Assessment in New York. While the legislation was not enacted in 2011, momentum grew as additional cosponsors were added to the bill and companion legislation was introduced in the New York Assembly. RIMS spoke in support of the legislation in a March 23, 2011 press conference in Albany, New York.

The RIMS Standards and Practices Committee completed its application to become an American National Standards Institute (ANSI) Accredited Standards Development Organization. RIMS application was approved in July of 2011. The accreditation allows RIMS to develop and lead standards development projects related to the risk management profession.



RIMS 2011 annual conference & exhibition











RIMS hosted approximately 8,000 risk practitioners during its 49th Annual Conference & Exhibition at the Vancouver Convention Centre, May 1-5, 2011. The conference – the premier educational and networking event for risk professionals – marked its return to Canada and inaugural hosting duties for Vancouver, British Columbia, home of the 2010 Winter Olympic Games.

The risk management discipline is experiencing a time of rapid global change that is having a significant impact on traditional business interactions, as well as the political landscape of countries around the world. Recognizing this evolution, RIMS 2011 offered attendees a competitive advantage with opportunities to gain strategic insight and practical application to further their risk programs. From the sessions to the keynotes to the Exhibit Hall, RIMS 2011 Annual Conference & Exhibition offered unlimited opportunities for learning, networking and sharing.

More than 360 expert speakers led 138 sessions and keynote presentations on a variety of critical risk management issues. The Exhibit Hall featured more than 330 service providers offering the latest in products and services for the risk management profession, including insurers, claims services, disaster recovery, workers compensation and much more.

Many networking opportunities were held during the conference kicking off with the annual RIMS Community Service Day, proudly supported by Aon; Spencer Educational Foundation's annual golf and hockey tournament fundraisers; a rainforest themed opening reception, Lunch & Learn roundtable discussions; and a closing event overlooking the mountainous harbor of beautiful Vancouver.

Launched in 1963, RIMS Annual Conference & Exhibition attracts nearly 10,000 risk and insurance professionals each year at all experience levels, business executives with risk management interests, brokers, insurers and service providers for the ultimate educational and networking experience. The five-day event offers keynote presentations, special events and an expansive Exhibit Hall.

technology




After more than three years of research and development, in 2011, RIMS implemented a new AMS, (association management software) Avectra netFORUM Enterprise SaaS (Software as a Service) solution.

The new and comprehensive solution represents RIMS commitment to the growing needs of its members and the risk management community as a whole. The web interface augments the constantly updated www.RIMS.org homepage that continues to welcome visitors with bold new colors, sleek design, easy-to-use mega menus and tabbed boxes. Coupled with the new ability to market ad space on the member login page, it is evident that RIMS has focused its sights on advancing the practice of risk management.

Based on extensive research and input from RIMS staff and members, the newly implemented SaaS was designed for complete association management and now provides new and existing members with a more user-friendly interface that allows for easier access to RIMS resources including but limited to:

- RIMS Annual Conference & Exhibition details
- RIMS legislative initiatives
- ERM Center of Excellence
- Professional Development workshops and webinars
- Risk Management and the Risk Monitor publications; as well as
- Continuing education opportunities

publications



RESIDENCE OF CONTROL O

In 2011, the Publications Department continued its mission to produce insightful and informative content and analysis for RIMS members and the risk management community as a whole, both in print and digitally.

Throughout its 10 issues, *Risk Management* magazine covered a variety of important topics highlighted by special sections on the impact of the Japanese earthquake and tsunami, the rising threat of cybercrime, and the value of ERM, which ran in conjunction with RIMS' inaugural ERM Conference. In addition, the department launched a new digital version of the magazine that allows RIMS members to read the magazine on their smartphone and tablet devices.

Risk Management magazine's official blog, the Risk Management Monitor saw significant gains in popularity in 2011 as traffic tripled over the previous year. The Monitor was also named a Top 50 Blog by the LexisNexis Insurance Law Community, an honor that it also received the last time the award was given in 2009. Honorees are chosen for writing, scope of information covered, timeliness, analysis, practicality and frequency of posting. The Publications Department also continued to produce the RiskWire e-mail news alert, updating and streamling its presentation to keep up with current digital trends.

Finally, the department, in conjunction with RIMS Strategic and Enterprise Risk Practice, produced a number of whitepapers to showcase the society's expertise and helped enhance the profile of RIMS and the risk management profession through successful collaborations with major media providers like the *Wall Street Journal* and *Bloomberg Businessweek* on risk management-related content.



strategic and enterprise risk

RIMS vision to be "the global leader in all aspects of risk management" and its mission to "advance risk management for your organization's success" propels the stated mission of the Strategic and Enterprise Risk Practice (SERP): Expand the capabilities of current and next generation risk leaders as valued strategic business partners within their organizations, beyond conventional risk management roles and activities, in response to the needs of a dynamic global environment.

RIMS' influence in enterprise and strategic risk management gained traction in 2011 through a number of initiatives:

- Education and training
- Speaking engagements
- Webinars
- 2011 Annual Conference & Exhibition tracks
- ERM/SRM content in publications
- · Research and miscellaneous activities
- ERM Conference
- ERM Award of Distinction

In 2011, SERP launched two research initiatives in conjunction with academic institutions in the UK and the United States that included:

- RIMS RISK MATURITY MODEL
- BOARD REPORTING FOR ERM

Executive Reports 2011

RIMS SERP was instrumental in producing the following executive reports in 2011:

- An Overview of Widely Used Risk Management Standards and Guidelines (published March 2011)
- An Evolving Governance Model (published April 2011)
- RIMS Excellence in Risk Management VIII (published May 2011 in conjunction with Marsh)
- RIMS ERM Benchmark Study 2011 (published separately in October 2011 from, the Annual RIMS Benchmark Study)
- RIMS Executive Report on ERM Technology Tools (published in September 2011)

Defining Strategic Risk Management

At the RIMS 2011 Annual Conference & Exhibition, SERP publicized the RIMS strategic risk management definition and the companion Frequently Asked Questions document titled "Why Strategic Risk Management?," a collaborative effort by RIMS Strategic Risk Management Development Council and ERM Committee. The announcement was highly successful in generating awareness about RIMS position that strategic risk management is critical to strategy setting and execution.

RIMS Risk Summit 2011

RIMS Risk Summit 2011, held July 20th in Chicago IL, was limited - by design - to 20 attendees to foster sharing and interaction among the participants. The theme "Connecting strategy, risk management and strategy execution" was introduced by Dr. Mark Frigo of DePaul University in a discussion of his findings from the Strategic Risk Management Lab. The full-day session was co-facilitated by RIMS newly appointed Director of Strategic and Enterprise Risk Practice Carol Fox. Networking connections continue beyond the summit.

RIMS 2011 ERM Conference

Focusing on innovation, the inaugural RIMS ERM Conference, held November 1-3 in San Diego, was structured specifically to provide participants with multiple opportunities for networking, 11 level-tracked educational sessions presented by risk practitioners or academics, and a showcase of 12 exhibitors who nearly unanimously reported that the ERM Conference provided better and more credible leads than other conferences. The keynote, Nate Booth – author and business strategist – invigorated the attendees with his presentation on "Thriving on Change!" A panel closed the conference with a discussion of the "Future of ERM."

treasurer's report 2011

The following commentary highlights some areas of the December 31, 2011 audited financial statements of the Risk and Insurance Management Society, Inc. (RIMS) and Subsidiary. All numbers are rounded to the nearest thousand.

Consolidated Balance Sheet

• Net assets (retained earnings/reserves) at the end of 2011 were \$9.4M, a decrease of \$645K from 2010. This change is a result of variances in both revenues and expenses, as discussed below.

Consolidated Statements of Revenues, Expenses and Change in Net Assets

Program Revenues

- Conference revenue was \$188K lower, primarily due to:
 - Registration revenue decrease of \$92K.
 - Exhibit revenue decrease of \$324K.
 - Hotel room credit revenue increase of \$83K.
 - The first ever ERM Conference generated \$179K in revenue, primarily from registrations (\$99K) and sponsorships (\$72K).
- Advertising revenue decreased by \$186K as result of less print advertising.
- Publication revenue rose by \$105K mainly from an increase in the amount of dues attributed to subscriptions.
- Professional Development revenue decreased by \$118K due to fewer workshop registrations.
- Investment income was \$1.888M lower due to market conditions with a 2011 loss of \$357K compared with a 2010 gain of \$1.531M.

Program Expenses

- Publications expense decreased by \$323K, mainly from elimination of positions.
- Conference expense was lower by \$149K inclusive of both the RIMS Annual Conference & Exhibition and the inaugural ERM Conference. The former was lower by \$231K with major savings in exhibitor arrangements (-\$142K) and shuttle buses (-\$120K). The ERM Conference had expenses of \$82K.
- Professional Development expense declined \$161K, reflecting elimination of one position and fewer workshops.
- Government Affairs expense increased by \$125K, mainly due to the formation of the RISK PAC political action committee.

Consolidated Statements of Cash Flows

• The changes from 2010 to 2011 on this schedule have been discussed above.

RIMS pledges to provide timely and innovative information, education, networking and advocacy to its members. The efforts of all the staff and volunteers who contribute every day to the success of this organization are greatly appreciated.

Respectfully submitted,



Carolyn M. Snow, CPCU RIMS Treasurer



IRA L. SCHALL, CPA DAVID C. ASHENFARB, CPA

RISK AND INSURANCE MANAGEMENT SOCIETY, INC. AND SUBSIDIARY

Consolidated Audited Financial Statements (With Supplemental Information)

December 31, 2011 and 2010

RISK AND INSURANCE MANAGEMENT SOCIETY, INC. AND SUBSIDIARY

Table of Contents

Report of Independent Auditors	1
Consolidated Financial Statements:	
Consolidated Balance Sheet	2
Consolidated Statement of Revenues, Expenses and Change in Net Assets	3
Consolidated Statement of Cash Flows	4
Notes to Consolidated Financial Statements	5 - 12
Supplemental Information:	
Independent Auditors' Report on Supplemental Information	13
Consolidating Balance Sheet	14
Consolidating Statement of Revenues, Expenses and Change in Net Assets	15



IRA L. SCHALL, CPA DAVID C. ASHENFARB, CPA

REPORT OF INDEPENDENT AUDITORS

To the Board of Directors of Risk and Insurance Management Society, Inc. and Subsidiary

We have audited the accompanying consolidated balance sheet of Risk and Insurance Management Society, Inc. and Subsidiary (the "Organization") as of December 31, 2011 and 2010, and the related consolidated statements of revenues, expenses and change in net assets and cash flows for the years then ended. These consolidated financial statements are the responsibility of the Organization's management. Our responsibility is to express an opinion on these consolidated financial statements based on our audits.

We conducted our audits in accordance with auditing standards generally accepted in the United States of America. Those standards require that we plan and perform the audits to obtain reasonable assurance about whether the consolidated financial statements are free of material misstatement. An audit includes examining, on a test basis, evidence supporting the amounts and disclosures in the financial statements. An audit also includes assessing the accounting principles used and significant estimates made by management, as well as evaluating the overall financial statement presentation. We believe that our audits provide a reasonable basis for our opinion.

In our opinion, the consolidated financial statements referred to above present fairly, in all material respects, the financial position of Risk and Insurance Management Society, Inc. and Subsidiary as of December 31, 2011 and 2010, and the change in its net assets and its cash flows for the years then ended in conformity with accounting principles generally accepted in the United States of America.

Schall & Ashenfarb
Schall & Ashenfarb

Certified Public Accountants, LLC

March 19, 2012

RISK AND INSURANCE MANAGEMENT SOCIETY, INC. AND SUBSIDIARY CONSOLIDATED BALANCE SHEET AT DECEMBER 31, 2011 AND 2010

Assets	12/31/11	12/31/10
Current assets:		
Cash and cash equivalents (Notes 1d and 1e)	\$1,443,214	\$557,332
Advertising receivables	171,269	258,325
Other receivables	248,865	95,480
Prepaid conference expenses	405,682	451,754
Other prepaid expenses and deposits	321,541	724,270
Total current assets	2,590,571	2,087,161
Non-current assets:		
Investments held for chapters	56,059	43,523
Investments, at fair value (Notes 1g and 2)	11,362,953	13,055,798
Property and equipment, net (Notes 1h and 3)	1,790,495	1,495,996
Total non-current assets	13,209,507	14,595,317
Total assets	\$15,800,078	\$16,682,478
Liabilities and Net Assets		
Current liabilities:	¢014.000	4027.005
Accounts payable and accrued expenses	\$814,900	\$927,895
Deferred conference revenue (Note 1i)	3,148,544	2,906,955
Deferred dues revenue (Note 1i)	1,088,030	1,171,926
Other deferred revenue (Note 1i) Grant payable (Note 4)	406,387 150,000	477,473 150,000
Deferred rent, current portion (Note 1j)	73,456	73,456
Total current liabilities	5,681,317	5,707,705
	5,001,517	5,707,705
Non-current liabilities:	0	150,000
Grant payable, net of current portion (Note 4) Deferred rent, net of current portion (Note 1j)	640.164	150,000
Liability for chapter investments	640,164 56,059	713,620
Total non-current liabilities	696,223	43,523
Total liabilities	Real Property of the Control of the	907,143
i otal nabilities	6,377,540	6,614,848
Commitments and contingencies (Note 6)		
Net assets: (Note 1k)		
Unrestricted		
Operations	9,422,538	9,877,535
Board designated:		
Strategic and enterprise risk practice fund	0	190,095
Total net assets	9,422,538	10,067,630
Total liabilities and net assets	\$15,800,078	\$16,682,478

The attached notes and auditors' report are an integral part of these consolidated financial statements.

RISK AND INSURANCE MANAGEMENT SOCIETY, INC. AND SUBSIDIARY CONSOLIDATED STATEMENT OF REVENUES, EXPENSES AND CHANGE IN NET ASSETS FOR THE YEARS ENDED DECEMBER 31, 2011 AND 2010

Total	Total
	I O cui
Unrestricted Un	restricted
Revenues, Gains and Other Support:	
Conference \$6,902,627 \$7	,090,371
Membership dues 2,184,878 2	2,169,978
Advertising 948,321 1	,134,398
Publications 868,145	763,354
Membership and chapter services 582,552	499,161
Professional development 650,888	768,016
Other revenue 218,758	277,565
Investment income (Note 2) (357,567)	,531,000
Total revenues, gains and other support 11,998,602 14	,233,843
Expenses (Note 7):	
Program services:	
	,655,383
	,179,072
Professional development 792,208	953,292
- 0 participal w	,111,830
Member and chapter services 484,181	606,980
Government affairs 615,236	490,455
Strategic and enterprise risk practice 73,403	59,905
	,056,917
7,493,032 0	,030,917
Supporting services:	
General and administration 4,612,799 4	,531,386
Membership recuitment 537,263	412,236
Total supporting services 5,150,062 4	,943,622
Total expenses 12,643,694 13	,000,539
Change in net assets (645,092) 1	,233,304
Net assets - beginning of year 10,067,630 8,	,834,326
Net assets - end of year \$9,422,538 \$10,	,067,630

RISK AND INSURANCE MANAGEMENT SOCIETY, INC. AND SUBSIDIARY CONSOLIDATED STATEMENT OF CASH FLOWS FOR THE YEARS ENDED DECEMBER 31, 2011 AND 2010

	12/31/11	12/31/10
Cash flows from operating activities:		
Change in net assets	(\$645,092)	\$1,233,304
Adjustments to reconcile change in net assets		
to net cash provided by/(used for) operating activities:		
Depreciation and amortization	577,095	450,907
Net realized and unrealized gains on investments	773,561	(1,232,521)
(Increase)/decrease in assets:		
Advertising receivables	87,056	(107,759)
Other receivables	(153,385)	(57,570)
Prepaid conference expenses	46,072	85,444
Other prepaid expenses and deposits	402,729	(350,214)
Increase/(decrease) in liabilities:		
Accounts payable and accrued expenses	(112,995)	336,756
Deferred conference revenue	241,589	(126,131)
Deferred dues revenue	(83,896)	51,936
Other deferred revenue	(71,086)	26,471
Grant payable	(150,000)	300,000
Deferred rent	(73,456)	(44,443)
Total adjustments	1,483,284	(667,124)
Net cash provided by operating activities	838,192	566,180
Cash flows from investing activities:		
Purchases of investments	(2,004,468)	(9,875,595)
Proceeds from sales of investments	2,923,752	9,548,623
Purchases of property and equipment	(871,594)	(207,553)
Net cash provided by/(used for) investing activities	47,690	(534,525)
Net increase in cash and cash equivalents	885,882	31,655
Cash and cash equivalents - beginning of year	557,332	525,677
Cash and cash equivalents - end of year	\$1,443,214	\$557,332
Supplemental Information		
Supplemental Information: Interest and taxes paid	\$0	\$0
interest and taxes paid	Φ U	ΦU

RISK AND INSURANCE MANAGEMENT SOCIETY, INC. AND SUBSIDIARY NOTES TO CONSOLIDATED FINANCIAL STATEMENTS DECEMBER 31, 2011 AND 2010

Note 1 - Summary of Significant Accounting Policies

a. Organization

Risk and Insurance Management Society, Inc. ("RIMS") is a non-profit organization dedicated to advancing professional standards of risk management. RIMS is the world's largest association for risk management, representing more than 3,600 industrial, service, not-for-profit, charitable and governmental entities. RIMS serves 10,000 individuals responsible for the risk management function in 80 chapters across the United States, Canada and Japan.

Global Risk Management Institute, Inc. ("GRMI"), a related organization, was incorporated in 1999 to engage in activities that support and encourage the advancement of the study of subjects related to risk management and increase the qualifications of risk management professionals across businesses and industries. GRMI administers the RIMS Fellow® (RF) and the Canadian Risk Management® (CRM) designations.

During 2011, RIMS assisted in the establishment of the RISK PAC. The RISK PAC was established to educate congressional candidates and lawmakers about the practice of risk management and to make contributions to candidates for federal office. The RISK PAC trustees are separate from the trustees of RIMS, and RIMS does not directly control the RISK PAC. Accordingly, the operations of the RISK PAC have not been included in the financial statements of RIMS.

b. Basis of Accounting

The consolidated financial statements have been prepared on the accrual basis of accounting. As such, revenue is recognized when earned and expenses when incurred.

c. Consolidation Policy

The consolidated financial statements include the accounts of RIMS and GRMI (hereafter referred to as the "Organization"). All significant inter-organization transactions and balances have been eliminated in consolidation.

d. Cash and Cash Equivalents

For purposes of the consolidated statement of cash flows, cash and cash equivalents include operating cash accounts, petty cash and highly liquid, short-term instruments with original maturities of three months or less, except money market funds held for long-term investment purposes.

e. Concentration of Credit Risk

Financial instruments which potentially subject the Organization to concentration of credit risk consist principally of cash and cash equivalents and investments held at financial institutions that management deems to be creditworthy. At times and at year-end, the Organization's operating cash accounts exceeded the federally insured limit. The Organization has not experienced losses in such accounts. The Organization believes it is not exposed to any significant credit risk on its cash and cash equivalents.

f. Advertising Receivables

Advertising receivables represent amounts due from clients for advertisements placed in The Risk Management Magazine as well as on the RIMS website, and are due under normal trade terms from these clients. Senior management reviews accounts receivable on a regular basis to determine if any receivables will potentially be uncollectible. Any balances that are determined to be uncollectible are included, together with a general reserve, in the allowance for doubtful debts account. Any subsequent write-offs are written off against the allowance. Management believes that no allowance for doubtful accounts as of December 31, 2011 and 2010 are required. However, actual write-offs might exceed the recorded allowance.

g. Investments

Investments consist of equity and debt mutual funds, fixed income securities, and money market funds held for long-term investment. Investments are carried at readily determinable fair value with realized and unrealized gains and losses included in the statement of revenues, expenses and change in net assets. Interest and dividend income are recorded as revenue when earned.

h. Property and Equipment

Property and equipment are recorded at cost. The Organization capitalizes all expenditures for property and equipment over \$1,000. Depreciation and amortization are computed using the straight-line method over the estimated useful lives of the assets, ranging from three to seven years, or the lesser of the minimum lease period or the asset's useful life for leasehold improvements. When assets are sold or otherwise disposed of, the asset and related accumulated depreciation and amortization are removed from the accounts, and any remaining gain or loss is included in operations. Repairs and maintenance are charged to expense when incurred.

Certain costs of internally developed software and website development are capitalized in accordance with FASB Accounting Standards Codification (ASC) 350-40 (formerly Statement of Position 98-1 "Accounting for the Cost of Computer Software Developed or Obtained for Internal Use") and ASC 350-50 (formerly Emerging Issues Task Force 00-2 "Accounting for Website Development Costs"). These costs are amortized over the estimated useful lives of the software and website which is estimated to be four years.

i. Deferred Revenue

Deferred revenue consists of member dues, professional development, magazine subscriptions, conference attendance and exhibit fees received in advance. Revenue related to member dues is recognized over the membership period. Revenue related to magazine subscriptions is recognized over the related subscription period. Revenue and related expenses applicable to the conference, professional development and exhibits are recognized in the financial period when the event is held.

i. Deferred Rent

A deferred rent liability has been recorded to reflect the benefit of lease incentives included in the office space lease. The benefits of these incentives, including free rent and a tenant improvement allowance, will be recognized equally over the term of the lease.

k. Unrestricted Net Assets

Unrestricted net assets are funds that are currently available to support the Organization's daily operations. In addition, the board of directors has designated a fund for strategic and enterprise risk management.

l. Temporarily Restricted Net Assets

The Organization reports gifts of cash and other assets as restricted support if they are received with donor restrictions that limit the use of the donated assets. When a donor restriction expires, that is, when a stipulated time restriction ends or purpose restriction is accomplished, temporarily restricted net assets are reclassified to unrestricted net assets and reported in the consolidated statement of revenues, expenses and change in net assets as net assets released from restrictions.

m. Functional Allocation of Expenses

The costs of providing various program and supporting services have been summarized on a functional basis in the consolidated statement of revenues, expenses and change in net assets. Accordingly, certain costs have been allocated among the programs and supporting services benefited.

n. Use of Estimates

The preparation of the consolidated financial statements in conformity with accounting principles generally accepted in the United States of America requires management to make estimates and assumptions that affect certain reported amounts of assets and liabilities and disclosure of contingent assets and liabilities at the date of the consolidated financial statements and the reported amounts of revenues and expenses during the reporting period. Actual results could differ from those estimates.

o. Tax Status

RIMS is exempt from income taxes under Section 501(c)(6) of the Internal Revenue Code. RIMS is subject to tax on its net revenue from unrelated business income from mailing list rentals and advertising. RIMS has charitable contribution deduction carry forwards of approximately \$335,000 and \$957,000 at December 31, 2011 and 2010, respectively. RIMS Canada Council, formerly the Canadian Risk Management Council, a program of RIMS, is exempt from tax under Canadian tax laws.

GRMI is exempt from income taxes under Section 501(c)(3) of the Internal Revenue Code. The Internal Revenue Service has also determined that GRMI is not a private foundation. GRMI is required to report unrelated business income to the Internal Revenue Service and the state of New York. GRMI earned no unrelated business income during the years ended December 31, 2011 and 2010.

p. Accounting for Uncertainty of Income Taxes

RIMS has adopted the provisions of FASB ASC 740, *Income Taxes*, which applies to positions taken or expected to be taken in a tax return. Organizations are required to recognize the effects of tax positions if they are more likely than not of being sustained. RIMS does not believe its financial statements include any uncertain tax positions.

q. Subsequent Events

Management has evaluated for potential recognition and disclosure events subsequent to the date of the balance sheet through March 19, 2012, the date the financial statements were available to be issued. No events have occurred subsequent to the balance sheet date through our evaluation date that would require adjustment to or disclosure in the financial statements.

Note 2 - Investments

Accounting standards have established a fair value hierarchy giving the highest priority to quoted market prices in active markets and the lowest priority to unobservable data. The fair value hierarchy is categorized into three levels based on the inputs as follows:

Level 1 - Valuations based on unadjusted quoted prices in active markets for identical assets or liabilities that RIMS has the ability to access.

Level 2 - Valuations based on quoted prices in markets that are not active or for which all significant inputs are observable, either directly or indirectly.

Level 3 - Valuations based on inputs that are unobservable and significant to the overall fair value measurement.

The fair value of investments held is as follows:

	At December 31, 2011		
	Level 1	Level 2	<u>Total</u>
Stocks (including mutual funds)	\$7,529,557	\$0	\$7,529,557
Bonds (including mutual funds)	3,279,519	298,768	3,578,287
Certificates of deposit	136,777	0	136,777
Money market funds	118,332	0	118,332
	\$11,064,185	\$298,768	\$11,362,953
	4	1 04	
	At L	December 31,	2010
	At L	December 31,	2010
	Level 1	Level 2	<u>Total</u>
Stocks (including mutual funds)		3 100°	100 0 0 0 0 0 0 0 0 0 0 0 0 0 0 0 0 0 0
Stocks (including mutual funds) Bonds (including mutual funds)	Level 1	<u>Level 2</u>	<u>Total</u>
	<u>Level 1</u> \$8,872,647	<u>Level 2</u> \$0	<u>Total</u> \$8,872,647
Bonds (including mutual funds)	<u>Level 1</u> \$8,872,647 3,522,293	<u>Level 2</u> \$0 308,920	<u>Total</u> \$8,872,647 3,831,213

The Level 2 investments represent the Canadian strip bonds and discount bonds held at CIBC by the RIMS Canada Council. RIMS was unable to obtain independent verification of the market value of these bonds.

Included in the certificates of deposit is collateral of \$136,777 at December 31, 2011 and 2010, respectively, given against a letter of credit. The letter of credit was obtained to serve as a deposit for the Organization's lease (see Note 6).

Investment income consisted of the following:

	12/31/11	12/31/10
Interest and dividends	\$438,414	\$328,949
Net realized and unrealized		
(loss)/gain on investments	(773,561)	1,229,521
Less: investment management fees	(22.420)	(27,470)
Total	(\$357,567)	\$1,531,000

Note 3 - Property and Equipment

Property and equipment consists of the following:

	12/31/11	12/31/10
Leasehold improvements	\$1,375,459	\$1,344,459
Computer software	1,647,808	1,006,870
Furniture and office equipment	690,686	662,571
Computer hardware	752,399	<u>580,858</u>
	4,466,352	3,594,758
Less: accumulated depreciation and amortization	(2,675,857)	(2,098,762)
Net property and equipment	<u>\$1,790,495</u>	\$1,495,996

Depreciation and amortization expense was \$577,095 and \$505,960 in 2011 and 2010, respectively.

Note 4 - Related Party Transactions

RIMS provides office space and administrative services to its New York Chapter and Spencer Educational Foundation, Inc. (the "Foundation"), an affiliated organization, for which it receives administrative fees. The fees from its New York Chapter amounted to \$38,850 and \$37,000 in 2011 and 2010, respectively. The fees from the Foundation amounted to \$147,050 and \$140,290 in 2011 and 2010, respectively. The fees are included in other revenue on the consolidated statement of revenues, expenses and change in net assets.

During 2010, RIMS pledged \$450,000 to the Foundation to support its operations. As of December 31, 2011, \$150,000 remains on that pledge.

In addition, during 2011 RIMS incurred certain expenses on behalf of RISK PAC (see Note 1) as follows:

\$101,958
1,584
682
\$104,224

Note 5 - Pension Plan

RIMS has a defined contribution 401(k) profit sharing plan (the "Plan") that covers all employees who have attained the age of 21 and have completed at least three months of service. RIMS matches half of the participant's contributions to the Plan, up to 2% of the individual participant's compensation. In addition, during 2011 and 2010, RIMS elected to make a safe-harbor contribution of 4% of staff's salary each payroll period, and may make a discretionary profit sharing contribution to the Plan at the end of each plan year. For 2011 and 2010, no discretionary contribution was made. Expenses for this plan amounted to \$255,515 and \$297,317 for the year ended December 31, 2011 and 2010, respectively.

Note 6 - Commitments and Contingencies

RIMS has entered into several leases for office space and office equipment under noncancellable operating lease agreements expiring in various years through 2013.

Future minimum rental payments on the office lease are as follows:

December 31, 2012	\$57,486
2013	<u> 15,856</u>
Total	<u>\$73,342</u>

In September 2004, RIMS entered into an operating lease for office space commencing March 1, 2005 and expiring 13 years and 10 months later. The lease contains a four month rent abatement period and escalation clauses whereby the base rent increases at the beginning of year six and at the beginning of year eleven. In addition, the landlord made concessions to reimburse RIMS for leasehold improvements.

Future minimum rental payments on the office lease are as follows:

December 31, 2012	\$605,133
2013	605,133
2014	605,133
2015	642,436
2016	679,739
Thereafter	1,076,253
Total	\$4,213,827

Rent expense for office space, including escalation and maintenance charges, was \$541,210 and \$542,623 for the years ended December 31, 2011 and 2010, respectively. Equipment lease expense was \$127,723 and \$121,546 for the years ended December 31, 2011 and 2010, respectively.

Commitments for Conference Facilities

RIMS has entered into various contracts for future conferences and events. Due to the nature of these contracts it is impractical to estimate the total commitment.

Note 7 - Description of Programs and Supporting Services

Conference

This department is responsible for the planning and production of RIMS meetings, events RIMS ERM Conference, RIMS ERM Summit and RIMS Annual Conference & Exhibition, which is the definitive event for risk professionals, attracting approximately 10,000 risk professionals (members, non-members and exhibitors) worldwide. This prestigious event offers its attendees the widest range of educational programs, networking opportunities and communication of significant happenings that impact risk management.

Publications

Risk Management magazine is RIMS flagship publication. It is produced ten times a year and includes articles of interest to professionals responsible for risk and insurance management in business and industrial firms, public administration and government, insurance companies, agents and brokers, business services and others allied to the field. By providing in-depth analysis of the world of risk, Risk Management magazine is a vital source of pertinent information for business. The magazine is supported by its official blog, the Risk Management Monitor, which offers daily coverage and analysis of the latest risk-related news and issues. In addition, RiskWire, an exclusive

news service for RIMS members, provides an executive summary and links to the most important risk management stories of the day.

Professional Development

This department implements educational programs through online courses, workshops, webinars, coursecasts, Chapter events and in-company training. It also implements the RIMS Enterprise Risk Management Summit each year. Online courses are offered through partnerships with vendors. It also administers the GRMI programs for the RIMS Fellow® (RF) designation, the RIMS Anita Benedetti Student Involvement Program, and the Canadian Risk Management® (CRM) designation. *Marketing*

RIMS employs a centralized approach to its marketing and communications efforts, and has unified this service for all its products, services and events under a single division. This methodology enables RIMS to maximize its impact and budgets by cross marketing its strategic objectives in all its communications efforts. Marketing vehicles involve an integrated approach primarily focused on electronic, web-based and print materials and communications, social media, as well as media relations. RIMS media relations division acts as a resource to major dailies, trade publications and the general media. Through press releases, articles and interviews, RIMS media relations supports RIMS positions on key issues to risk managers and the public. Using this approach, the department fulfills its mandate to expand awareness of risk management to a broad audience.

Member and Chapter Services

The member area includes the Member and Chapter Services, Student Advisory and International Committees as well as maintaining the inventory for the RIMS online store and Career Center/Job Bank.

The chapter services group provides support and administrative services to RIMS' 80 chapters, including leadership information, support of web sites, development of resource materials, and provision of both traditional face-to-face and online training of chapter officers.

Government Affairs

Government Affairs focuses on U.S. federal, state and Canadian federal and provincial legislative and regulatory issues that impact the risk management community. In addition, the department prepares witnesses and drafts testimony for members appearing before all governmental and nongovernmental bodies. It maintains a standing External Affairs Committee that is responsible for crafting RIMS position statements, composing letters to members of Congress, and establishing RIMS legislative priorities each. Furthermore, it conducts lobbying at all levels of government through an assortment of strategies including the annual lobbying event, RIMS on the Hill legislative conference, which brings approximately 50 risk managers to Washington, D.C. to further the agenda of the risk management community. The Government Affairs department maintains constant contact with its members throughout North America regarding all legislative developments via the RIMS website, newsletters and e-mail alerts. Additionally, during 2011, RIMS assisted in the establishment of RISK PAC (see Note 1).

Strategic and Enterprise Risk Practice

This practice enlarges the value proposition for risk management as a strategic business discipline to encompass value creation and capture (the upside of uncertainty), as well as value protection (the downside of uncertainty). In leading new research and the development of innovative – yet pragmatic – strategic and operational risk practices that are applicable across all types of organizations, the practice's main objective is to drive incremental and recurring revenue streams for RIMS by broadening its membership and delivering specific products and services that provide unique and practical value for its current and new members. The department serves as a "voice of the enterprise risk practitioner" for RIMS' other departments with respect to the content of conferences, publications, marketing, interviews, workshops, surveys, seminars, webinars, etc., and serves as an internal consultant for RIMS' own ERM program.

General and Administration

This includes the office of the Executive Director, Deputy Executive Director, Finance and Administration, Governance, Board of Directors and other support functions. The majority of expenses relate to salaries, rent, computer systems, records management and other support functions.

Membership Recruitment

This includes all member marketing, recruiting and retention expenses including membership packets, benefits brochures and the RIMS booth used during the Annual Conference & Exhibition.

The department also reviews and monitors program goals for member recruitment and retention.

Note 8 - RIMS Canada Council

RIMS Canada Council is a program of RIMS established under Canadian law. RIMS Canada supports, promotes and coordinates risk management in Canada by means of standing committees. RIMS Canada Council also coordinates the annual RIMS Canada Conference, hosted by one of the 10 local Canadian chapters.

Assets and liabilities of RIMS Canada Council are as follows:

	<u>12/31/11</u>	12/31/10
Cash and cash equivalents	\$60,124	\$124,100
Prepaid conference expenses	77,369	87,004
Investments	468,393	461,569
Net assets	<u>\$605,886</u>	\$672,673

Revenues and expenses of RIMS Canada Council are as follows:

	12/31/11	12/31/10
Other revenue	\$219,639	\$100,381
Interest and investment income	17,406	23,171
Foreign exchange transaction (loss)/gain	(9,507)	22,357
Expenses	(128,285)	(114,963)
Change in net assets	\$99,253	\$30,946



IRA L. SCHALL, CPA DAVID C. ASHENFARB, CPA

INDEPENDENT AUDITORS' REPORT ON SUPPLEMENTAL INFORMATION

To the Board of Directors of Risk and Insurance Management Society, Inc. and Subsidiary

We have audited the financial statements of Risk and Insurance Management Society, Inc. and Subsidiary as of and for the year ended December 31, 2011 and 2010, and have issued our reports thereon dated March 19, 2012 which contained an unqualified opinion on those financial statements. Our audit was performed for the purpose of forming an opinion on those financial statements as a whole. The consolidating schedules are presented for purposes of additional analysis and are not a required part of the financial statements. Such information is the responsibility of management and was derived from and relates directly to the underlying accounting and other records used to prepare the financial statements. The information has been subjected to the auditing procedures applied in the audit of the financial statements and certain additional procedures, including comparing and reconciling such information directly to the underlying accounting and other records used to prepare the financial statements or to the financial statements themselves, and other additional procedures in accordance with auditing standards generally accepted in the United States of America. In our opinion, the information is fairly stated in all material respects in relation to the financial statements as a whole.

Schall & Ashenfarb

Certified Public Accountants, LLC

March 19, 2012

RISK AND INSURANCE MANAGEMENT SOCIETY, INC. AND SUBSIDIARY CONSOLIDATING BALANCE SHEET AT DECEMBER 31, 2011 AND 2010

Risk and Insurance Risk and Insurance Society.Inc		12/31/11			12/31/10		
Manageme							
Name		Insurance	Global Risk		Insurance	Global Risk	
Name		Management	Management		Management	Management	
Current assets: Cash and cash equivalents S1,377,770 \$65,444 \$1,443,214 \$472,582 \$84,750 \$557,332 \$484 \$472,582 \$84,750 \$557,332 \$484 \$484,248 \$472,582 \$84,752 \$258,325 \$258		and the same of th		Consolidated			
Cash and cash equivalents	Assets						
Advertising receivables, less allowance for doubtful accounts of \$0 and \$1,712 171,269 23,875 248,865 95,480 95,480 75,480	Current assets:						
doubtful accounts of \$0 and \$1,712 171,269 258,325 258,325 Other receivables 224,990 23,875 248,865 95,480 95,480 Prepaid conference expenses 405,682 405,682 451,754 451,754 Other prepaid expenses and deposits 321,541 321,541 724,270 724,270 Total current assets 2,501,252 89,319 2,590,571 2,002,411 84,750 2,087,161 Non-current assets: 1,080,6189 556,764 13,62,953 12,515,939 539,859 14,955,798 Property and equipment, net 1,790,495 1,790,495 1,495,996 1,495,996 Total non-current assets 12,652,743 556,764 13,209,507 14,955,985 339,859 14,595,317 Trepaid expenses \$15,153,995 \$646,083 \$15,800,078 \$16,057,869 \$624,609 \$16,682,478 Liabilities Accounts payable and accrued expenses \$814,900 \$927,895 \$927,895 \$927,895 \$927,895 \$927,895 \$927,895 <t< td=""><td>Cash and cash equivalents</td><td>\$1,377,770</td><td>\$65,444</td><td>\$1,443,214</td><td>\$472,582</td><td>\$84,750</td><td>\$557,332</td></t<>	Cash and cash equivalents	\$1,377,770	\$65,444	\$1,443,214	\$472,582	\$84,750	\$557,332
Other receivables 224,990 23,875 248,865 95,480 95,480 Prepaid conference expenses 405,682 405,682 451,754 451,754 Other prepaid expenses and deposits 321,541 321,541 724,270 724,270 Total current assets 2,501,252 89,319 2,590,571 2,002,411 84,750 2,087,161 Non-current assets: 1 56,059 56,059 43,523 1,832,323 1,902,996 1,790,495 1,790,495 1,495,996 13,055,798 10,999,996 1,495,9	Advertising receivables, less allowance for						
Prepaid conference expenses	doubtful accounts of \$0 and \$1,712	171,269		171,269	258,325		258,325
Other prepaid expenses and deposits 321,541 321,541 724,270 724,270 Total current assets: 2,501,252 89,319 2,590,571 2,002,411 84,750 2,087,616 Non-current assets: Investments held for chapters 56,059 56,059 43,523 14,352,39 539,859 13,055,798 Property and equipment, net 1,790,495 1,790,495 1,495,996 1,495,996 14,955,980 14,955,931 14,955,980 14,955,931 14,955,981 14,955,931 14,955,981 <	Other receivables	224,990	23,875	248,865	95,480		95,480
Total current assets	Prepaid conference expenses	405,682		405,682	451,754		451,754
Total current assets	Other prepaid expenses and deposits	321,541		321,541	724,270		724,270
Non-current assets:	Total current assets	2,501,252	89,319	2,590,571	2,002,411	84,750	
Investments, at fair value 10,806,189 556,764 11,362,953 12,515,939 539,859 13,055,798 17,000,495 17,000	Non-current assets:						
Investments, at fair value 10,806,189 556,764 11,362,953 12,515,939 539,859 13,055,798 17,000,495 17,000	Investments held for chapters	56,059		56,059	43,523		43.523
Property and equipment, net 1,790,495 1,790,495 1,495,996 1,495,996 1,495,931 Total non-current assets 12,652,743 556,764 13,209,507 14,055,458 539,859 14,595,317 Total assets \$15,153,995 \$646,083 \$15,800,078 \$16,057,869 \$624,609 \$16,682,478 Current liabilities Accounts payable and accrued expenses \$814,900 \$914,900 \$927,895 \$927,895 Deferred conference revenue 3,148,544 3,148,544 2,906,955 2,906,955 Deferred dues revenue 1,088,030 1,088,030 1,171,926 1,171,926 Other deferred revenue 406,112 \$275 406,387 47,473 474,743 Grant payable 150,000 150,000 150,000 150,000 150,000 Deferred rent, current portion 73,456 73,456 73,456 73,456 73,456 73,456 73,456 73,456 73,456 73,456 73,456 73,456 73,456 73,456 73,456 73,456			556,764			539.859	
Total non-current assets 12,652,743 556,764 13,209,507 14,055,458 539,859 14,595,317 Total assets \$15,153,995 \$646,083 \$15,800,078 \$16,057,869 \$624,609 \$16,682,478 Liabilities and Net Assets			,			,	
Total assets \$15,153,995 \$646,083 \$15,800,078 \$16,057,869 \$624,609 \$16,682,478 Liabilities and Net Assets Current liabilities: Accounts payable and accrued expenses \$814,900 \$814,900 \$927,895 \$927,895 Deferred conference revenue 1,088,030 1,088,030 1,171,926 1,171,926 Other deferred revenue 406,112 \$275 406,387 477,473 477,473 Grant payable 150,000 150,000 150,000 150,000 150,000 Deferred rent, current portion 73,456 73,456 73,456 73,456 73,456 Total current liabilities: 5,681,042 275 5,681,317 5,707,705 0 5,707,705 Non-current liabilities: 640,164 640,164 713,620 713,620 713,620 Liability for chapter investments 56,059 56,059 43,523 43,523 43,523 Total non-current liabilities 696,223 0 696,223 907,143 0 907,143 <td></td> <td>Contract of the Contract of th</td> <td>556,764</td> <td>Contract of the Contract of th</td> <td></td> <td>539.859</td> <td></td>		Contract of the Contract of th	556,764	Contract of the Contract of th		539.859	
Liabilities and Net Assets Current liabilities: Accounts payable and accrued expenses \$814,900 \$927,895 \$927,895 Deferred conference revenue 3,148,544 3,148,544 2,906,955 2,906,955 Deferred dues revenue 1,088,030 1,088,030 1,711,926 1,711,926 Other deferred revenue 406,112 \$275 406,387 477,473 477,473 Grant payable 150,000 150,000 150,000 150,000 150,000 Deferred rent, current portion 73,456 73,456 73,456 73,456 73,456 Total current liabilities: 0 150,000 150,000 150,000 150,000 Non-current liabilities: 0 0 150,000 150,000 150,000 Deferred rent, net of current portion 640,164 640,164 713,620 713,620 Liability for chapter investments 56,059 56,059 43,523 43,523 Total non-current liabilities 696,223 0 696,223 0 696,223	Total agests				Management of the Control of the Con		
Current liabilities: Accounts payable and accrued expenses \$814,900 \$814,900 \$927,895 \$927,895 Deferred conference revenue 3,148,544 3,148,544 2,906,955 2,906,955 Deferred dues revenue 1,088,030 1,088,030 1,171,926 1,171,926 Other deferred revenue 406,112 \$275 406,387 477,473 477,473 Grant payable 150,000 150,000 150,000 150,000 150,000 Deferred rent, current portion 73,456 73,456 73,456 73,456 73,456 Total current liabilities: 5,681,042 275 5,681,317 5,707,705 0 5,707,705 Non-current liabilities: 6 640,164 640,164 713,620 713,620 713,620 Deferred rent, net of current portion 640,164 640,164 713,620 713,620 713,620 713,620 713,620 713,620 713,620 713,620 713,620 713,620 713,620 713,620 713,620 713,620 713,620 713,620 713,6	Total assets	\$13,133,993	\$040,063	\$13,000,076	\$10,037,809	\$024,009	\$16,682,478
Accounts payable and accrued expenses \$814,900 \$814,900 \$927,895 \$927,895 Deferred conference revenue 3,148,544 3,148,544 2,906,955 2,906,955 Deferred dues revenue 1,088,030 1,088,030 1,171,926 1,171,926 Other deferred revenue 406,112 \$275 406,387 477,473 477,473 Grant payable 150,000 150,000 150,000 150,000 150,000 Deferred rent, current portion 73,456 73,456 73,456 73,456 Total current liabilities 5,681,042 275 5,681,317 5,707,705 0 5,707,705 Non-current liabilities 6,681,042 275 5,681,317 5,707,705 0 5,707,705 Non-current liabilities 6,681,042 275 5,681,317 5,707,705 0 5,707,705 Non-current liabilities 6,095 56,059 43,523 43,523 43,523 Total non-current liabilities 696,223 0 696,223 90,7143 0 9,7143	Liabilities and Net Assets						
Deferred conference revenue 3,148,544 3,148,544 2,906,955 2,906,955 Deferred dues revenue 1,088,030 1,088,030 1,171,926 1,171,926 Other deferred revenue 406,112 \$275 406,387 477,473 477,473 Grant payable 150,000 150,000 150,000 150,000 150,000 Deferred rent, current portion 73,456 73,456 73,456 73,456 73,456 Total current liabilities 5,681,042 275 5,681,317 5,707,705 0 5,707,705 Non-current liabilities: 0 150,000 150,000 150,000 150,000 Deferred rent, net of current portion 640,164 640,164 713,620 713,620 713,620 Liability for chapter investments 56,059 56,059 43,523 43,523 43,523 Total non-current liabilities 696,223 0 696,223 907,143 0 907,143 Total liabilities 8,776,730 645,808 9,422,538 9,252,926 624,609	Current liabilities:						
Deferred conference revenue 3,148,544 3,148,544 2,906,955 2,906,955 Deferred dues revenue 1,088,030 1,088,030 1,171,926 1,171,926 Other deferred revenue 406,112 \$275 406,387 477,473 477,473 Grant payable 150,000 150,000 150,000 150,000 150,000 Deferred rent, current portion 73,456 73,456 73,456 73,456 73,456 Total current liabilities 5,681,042 275 5,681,317 5,707,705 0 5,707,705 Non-current liabilities: 0 150,000 150,000 150,000 150,000 Deferred rent, net of current portion 640,164 640,164 713,620 713,620 713,620 Liability for chapter investments 56,059 56,059 43,523 43,523 43,523 Total non-current liabilities 696,223 0 696,223 907,143 0 907,143 Total liabilities 8,776,730 645,808 9,422,538 9,252,926 624,609	Accounts payable and accrued expenses	\$814,900		\$814,900	\$927,895		\$927,895
Deferred dues revenue 1,088,030 1,088,030 1,171,926 1,171,926 Other deferred revenue 406,112 \$275 406,387 477,473 477,473 Grant payable 150,000 150,000 150,000 150,000 150,000 Deferred rent, current portion 73,456 73,456 73,456 73,456 Total current liabilities 5,681,042 275 5,681,317 5,707,705 0 5,707,705 Non-current liabilities: 0 150,000 150,000 150,000 150,000 Deferred rent, net of current portion 640,164 640,164 713,620 713,620 Liability for chapter investments 56,059 56,059 43,523 43,523 Total non-current liabilities 696,223 0 696,223 907,143 0 907,143 Total liabilities 6,377,265 275 6,377,540 6,614,848 0 6,614,848 Net assets: Unrestricted 0 190,095 190,095 190,095 Board designated:		3,148,544		3,148,544	2,906,955		2,906,955
Other deferred revenue 406,112 \$275 406,387 477,473 477,473 Grant payable 150,000 150,000 150,000 150,000 Deferred rent, current portion 73,456 73,456 73,456 73,456 Total current liabilities 5,681,042 275 5,681,317 5,707,705 0 5,707,705 Non-current liabilities: 80,000 0 150,000 </td <td>Deferred dues revenue</td> <td></td> <td></td> <td></td> <td></td> <td></td> <td></td>	Deferred dues revenue						
Deferred rent, current portion 73,456 73,450 73,620 150,000 150,000 150,000 150,000 713,620 713,620 713,620 713,620 713,620 713,620 713,620 713,620 713,620 713,620 713,620 43,523 713,620 713,620 713,620 713,620 713,620 713,620 713,620 713,620 713,620 713,620	Other deferred revenue		\$275		477,473		
Deferred rent, current portion 73,456 73,450 73,620 150,000 150,000 150,000 150,000 713,620 713,620 713,620 713,620 713,620 713,620 713,620 713,620 713,620 713,620 713,620 43,523 713,620 713,620 713,620 713,620 713,620 713,620 713,620 713,620 713,620 713,620	Grant payable	150,000		150,000	150,000		150,000
Total current liabilities 5,681,042 275 5,681,317 5,707,705 0 5,707,705 Non-current liabilities: 6rant payable, net of current portion 0 150,000 150,000 150,000 713,620 713,620 713,620 150,000 150,000 150,000 150,000 713,620 713,620 150,000 150,000 150,000 150,000 150,000 713,620 150,000 160,000 150,000 160,000 150,000 160,000 160,000 160,000 160,000 160,000 160,000 160,000 160,000 160,000 160,000 160,000 160,000 160,000 160,000 160,000 150,000 160,000 160,000 160,000 160,000 <							
Non-current liabilities: Grant payable, net of current portion Deferred rent, net of current portion Liability for chapter investments 640,164 640,164 713,620 713,620 Liability for chapter investments 56,059 56,059 43,523 43,523 Total non-current liabilities 696,223 0 696,223 907,143 0 907,143 Total liabilities 6,377,265 275 6,377,540 6,614,848 0 6,614,848 Net assets: Unrestricted Operations 8,776,730 645,808 9,422,538 9,252,926 624,609 9,877,535 Board designated: Strategic and enterprise risk practice fund Total net assets 8,776,730 645,808 9,422,538 9,443,021 624,609 10,067,630		- Control of the Cont	275			0	
Grant payable, net of current portion 0 150,000 150,000 Deferred rent, net of current portion 640,164 640,164 713,620 713,620 Liability for chapter investments 56,059 56,059 43,523 43,523 Total non-current liabilities 696,223 0 696,223 907,143 0 907,143 Total liabilities 6,377,265 275 6,377,540 6,614,848 0 6,614,848 Net assets: Unrestricted Operations 8,776,730 645,808 9,422,538 9,252,926 624,609 9,877,535 Board designated: Strategic and enterprise risk practice fund 0 190,095 190,095 Total net assets 8,776,730 645,808 9,422,538 9,443,021 624,609 10,067,630	Non-current liabilities:						
Deferred rent, net of current portion 640,164 640,164 713,620 713,620 Liability for chapter investments 56,059 56,059 43,523 43,523 Total non-current liabilities 696,223 0 696,223 907,143 0 907,143 Total liabilities 6,377,265 275 6,377,540 6,614,848 0 6,614,848 Net assets: Unrestricted Operations 8,776,730 645,808 9,422,538 9,252,926 624,609 9,877,535 Board designated: Strategic and enterprise risk practice fund 0 190,095 190,095 Total net assets 8,776,730 645,808 9,422,538 9,443,021 624,609 10,067,630				0	150.000		150.000
Liability for chapter investments 56,059 56,059 43,523 43,523 Total non-current liabilities 696,223 0 696,223 907,143 0 907,143 Total liabilities 6,377,265 275 6,377,540 6,614,848 0 6,614,848 Net assets: Unrestricted 0 9,422,538 9,252,926 624,609 9,877,535 Board designated: Strategic and enterprise risk practice fund 0 190,095 190,095 Total net assets 8,776,730 645,808 9,422,538 9,443,021 624,609 10,067,630		640,164		640.164			
Total non-current liabilities 696,223 0 696,223 907,143 0 907,143 Total liabilities 6,377,265 275 6,377,540 6,614,848 0 6,614,848 Net assets: Unrestricted 0 0 0 0 9,877,535 Board designated: 0 0 190,095 190,095 Total net assets 8,776,730 645,808 9,422,538 9,443,021 624,609 10,067,630							
Total liabilities 6,377,265 275 6,377,540 6,614,848 0 6,614,848 Net assets: Unrestricted Operations 8,776,730 645,808 9,422,538 9,252,926 624,609 9,877,535 Board designated: Strategic and enterprise risk practice fund Total net assets 8,776,730 645,808 9,422,538 9,443,021 624,609 10,067,630	pe - 1900 1100 400 40 € 1 - 1 - 10 10 10 - 10 10 10 10 € 10 10 10 10 10 10 10 10 10 10 10 10 10		0			0	The same of the sa
Unrestricted Operations 8,776,730 645,808 9,422,538 9,252,926 624,609 9,877,535 Board designated: Strategic and enterprise risk practice fund 0 190,095 190,095 Total net assets 8,776,730 645,808 9,422,538 9,443,021 624,609 10,067,630	Total liabilities		275	- LANGUAGE CAN LAN		0	
Unrestricted Operations 8,776,730 645,808 9,422,538 9,252,926 624,609 9,877,535 Board designated: Strategic and enterprise risk practice fund 0 190,095 190,095 Total net assets 8,776,730 645,808 9,422,538 9,443,021 624,609 10,067,630							
Operations 8,776,730 645,808 9,422,538 9,252,926 624,609 9,877,535 Board designated: Strategic and enterprise risk practice fund 0 190,095 190,095 Total net assets 8,776,730 645,808 9,422,538 9,443,021 624,609 10,067,630							
Board designated: 0 190,095 190,095 Strategic and enterprise risk practice fund 8,776,730 645,808 9,422,538 9,443,021 624,609 10,067,630							
Strategic and enterprise risk practice fund 0 190,095 190,095 Total net assets 8,776,730 645,808 9,422,538 9,443,021 624,609 10,067,630	•	8,776,730	645,808	9,422,538	9,252,926	624,609	9,877,535
Total net assets 8,776,730 645,808 9,422,538 9,443,021 624,609 10,067,630							
					- 10 - 10 - 10 - 10 - 10 - 10 - 10 - 10		
Total liabilities and net assets \$15,153,995 \$646,083 \$15,800,078 \$16,057,869 \$624,609 \$16,682,478	Total net assets	8,776,730	645,808	9,422,538	9,443,021	624,609	10,067,630
	Total liabilities and net assets	\$15,153,995	\$646,083	\$15,800,078	\$16,057,869	\$624,609	\$16,682,478

The attached notes and auditors' report are an integral part of these consolidated financial statements.

RISK AND INSURANCE MANAGEMENT SOCIETY, INC. AND SUBSIDIARY CONSOLIDATING STATEMENT OF REVENUES, EXPENSES AND CHANGE IN NET ASSETS FOR THE YEARS ENDED DECEMBER 31, 2011 AND 2010

	75	12/31/11			12/31/10	
	Risk and			Risk and	-1100	
	Insurance	Global Risk		Insurance	Global Risk	
	Management	Management		Management	Management	
	Society, Inc.	Institute	Consolidated	Society, Inc.	Institute	Consolidated
Revenues, Gains and Other Support:						
Conference	\$6,902,627		\$6,902,627	\$7,090,371		\$7,090,371
Membership dues	2,184,878		2,184,878	2,169,978		2,169,978
Advertising	948,321		948,321	1,134,398		1,134,398
Publications	868,145		868,145	763,354		763,354
Membership and chapter services	582,552		582,552	499,161		499,161
Professional development	546,588	\$104,300	650,888	709,566	\$108,450	818,016
Other revenue	218,758		218,758	227,565		227,565
Investment income	(333,991)	(23,576)	(357,567)	1,472,340	58,660	1,531,000
Total revenues, gains and						
other support	11,917,878	80,724	11,998,602	14,066,733	167,110	14,233,843
Expenses:						
Program services:						
Conference	3,506,092		3,506,092	3,655,383		3,655,383
Publications	856,649		856,649	1,179,072		1,179,072
Professional development	735,928	56,280	792,208	933,212	20,080	953,292
Marketing	1,165,863		1,165,863	1,111,830		1,111,830
Member and chapter services	484,181		484,181	606,980		606,980
Government affairs	615,236		615,236	490,455		490,455
Strategic and enterprise risk practice	73,403		73,403	59,905		59,905
Total program services	7,437,352	56,280	7,493,632	8,036,837	20,080	8,056,917
Supporting services:						
General and administration	4,609,554	3,245	4,612,799	4,529,459	1,927	4,531,386
Membership recruitment	537,263		537,263	412,236	.=	412,236
Total supporting services	5,146,817	3,245	5,150,062	4,941,695	1,927	4,943,622
Total expenses	12,584,169	59,525	12,643,694	12,978,532	22,007	13,000,539
rount onponent	12,001,107	- 57,020	12,010,071	12,770,002	22,007	10,000,007
Change in net assets	(666,291)	21,199	(645,092)	1,088,201	145,103	1,233,304
Net assets - beginning of year	9,443,021	624,609	10,067,630	8,354,820	479,506	8,834,326
Net assets - end of year	\$8,776,730	\$645,808	\$9,422,538	\$9,443,021	\$624,609	\$10,067,630

The attached notes and auditors' report are an integral part of these consolidated financial statements.